METERING & SHUT OFF VALVES

N400 SERIES

The N400 Series Needle Valves allow the flow to be accurately controlled from full orifice opening to shut off. Fluid flow is readily visible through a large sight window. Cross pattern can be used singularly or installed in series. Pressure units supplied with non-vented sights. Gravity feed valves are furnished with a vented sight chamber, provided by a split in the gasket above the sight glass.

Standard Features:

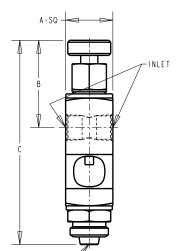
- 1/8 inch PTF female or 1/8 inch NPTF male connection for inlet and outlets
- 1//4 inch tubing outlet also available
- Vacuum application is available (requires modification)

Standard Materials:

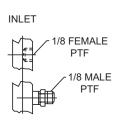
- Precision machined from aluminum bar stock
- Pipe threads are dryseal

Pressure Rating:

 Maximum working pressure up to 125 PSI (862 kPa) to orifice



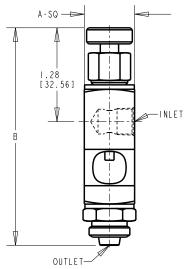
N400 Series - Cross Pattern										
Part Gravity	No. Pressure	A Hex Dia inches (mm)	Orifice inches (mm)	Inlet	Outlet	B inches (mm)	C inches (mm)			
N401-01	N401-11	.69 (17.53)	.09 2.39	1/8 F	1/8 F	1.38 (35.05)	2.94 (74.68)			
N401-04	_				1/4 T		3.38 (85.85)			



OUTLET



N400 Series - Angle Pattern											
Part No. Gravity Pressure		A Hex Dia inches (mm)	Orifice inches (mm)	Inlet	Outlet	B inches (mm)					
N403-01	_	.69	.09 2.39	1/8 F	1/8 F	2.94 (74.68)					
N403-02	_				1/8 M	3.12 (79.25)					
N403-04		(17.53)			1/4 T	3.38 (85.85)					
N404-01	N404-11			1/8 M	1/8 F	2.94 (74.68)					



NOTE: All dimensions are inches (mm)

MODIFICATIONS AVAILABLE MADE TO ORDER - CONSULT OUR FACTORY (MINIMUM ORDER MAY BE REQUIRED)

Dimensions and specifications are subject to change without notice. Not all items are Made-To-Stock, contact us for availability.

02/1